LSR 46B "S"

Throughbeam photoelectric sensor with alignment indicator





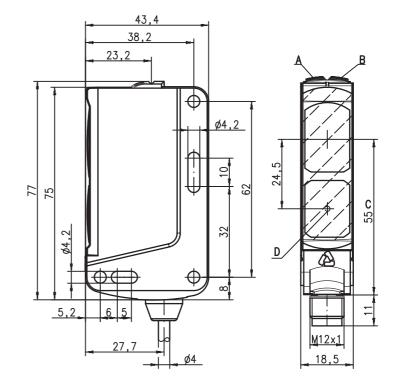






- Throughbeam photoelectric sensor with visible red light
- Fast alignment through brightVision®
- Narrow light beam for preventing reflections caused by shiny objects
- Indicator for fast, precise alignment
- Push-pull switching outputs

Dimensioned drawing



- Green indicator diode Α
- В Yellow indicator diode
- С Optical axis
- Alignment indicator diode

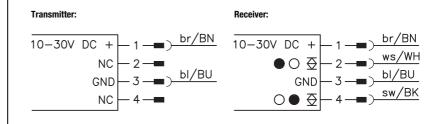
IEC 60947

Accessories:

(available separately)

- Mounting systems (BT 46, BT 46.1, BT 46.1.5, BT 46.2)
- M12 connectors (KD ...)
- Ready-made cables (K-D ...)
- Alignment aid (SAT 5)

Electrical connection



LSR 46B "S"

Specifications

Optical data

Typ. operating range limit 1) 44m Operating range ²⁾ Light source ³⁾ 40m

LED (modulated light)

Wavelength 620nm (visible red light, polarised)

Timing

Switching frequency 100 Hz Response time 5ms ≤ 300ms Delay before start-up

Electrical data

With transistor switching outputs

10 ... 30VDC (incl. residual ripple) Operating voltage U_B 4)

 \leq 15% of U_B Residual ripple

Open-circuit current Switching output ⁵⁾

 \cong 15 70 of UB \leq 15 mA (respectively transmitter and receiver) 2 push-pull switching outputs pin 2: PNP dark switching, NPN light switching pin 4: PNP light switching, NPN dark switching \geq (UB-2V)/ \leq 2V max. 100 mA

Signal voltage high/low Output current

Indicators

Green LED ready Yellow LED light path free

Yellow LED, flashing Yellow LED front light path free, no performance reserve

alignment indicator 6)

Mechanical data

plastic (PC-ABS) plastic (PMMA) 50g Housing Optics cover Weight

Connection type

M12 connector, or cable with M12 connector, cable length: 200 mm

Environmental data

Ambient temp. (operation/storage) Protective circuit 7) -30°C ... +60°C/-30°C ... +70°C

2, 3 VDE safety class 8) II, all-insulated Protection class IP 67, IP 69K

LED class 1 (acc. to EN 60825-1) IEC 60947-5-2 UL 508 ⁴⁾ Standards applied Certifications

Typ. operating range limit: max. attainable range without performance reserve

Operating range: recommended range with performance reserve
Average life expectancy 100,000 h at an ambient temperature of 25°C

For UL applications: for use in class 2 circuits only

The push-pull switching outputs must not be connected in parallel

LED display featuring excellent visibility for alignment control


2=polarity reversal protection, 3=short-circuit protection for all transistor outputs

Rating voltage 50V

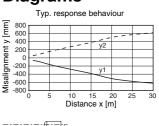
Order guide

	Designation	Part No.
Transmitter and receiver	LSR 46B/66-S-S12	
Transmitter	LSSR 46B-S-S12	501 10929
Receiver	LSER 46B/66-S-S12	501 10930

Tables



Diagrams





Remarks

A light axis consists of a transmitter and a receiver with the following designations:

I SR = complete light axis LSSR = transmitter LSER = receiver

Approved purpose:

The photoelectric sensors are optical electronic sensors for optical, contactless detection of objects. This product may only be used by qualified per sonnel and must only be used for the approved purpose. This sensor is not a safety sensor and is not to be used for the protection of persons.

Alignment indicator:

('D' see dimensioned drawing) Yellow LED = light path free - with reserve Yellow LED, flashing = light path free - no performance reserve